






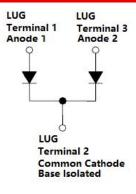
# 440CMQ030 SCHOTTKY RECTIFIER



#### **Features**

- 150℃ T<sub>J</sub> operation
- Center tap module
- High purity, high temperature epoxy encapsulation for
- enhanced mechanical strength and moisture resistance
- Low forward voltage drop
- High frequency operation
- Guard ring for enhanced ruggedness and long term reliability
- Base plate: Nickel plated; Terminals: Nickel plated
- The terminal hardware is supplied with the module.
- The mounting hardware is not supplied. Recommended is the use of 1/4-20 or M6 screws with spring washer.
- This is a Pb Free Device
- All SMC parts are traceable to the wafer lot
- Additional testing can be offered upon request

#### **Circuit Diagram**



#### **Applications**

- · High current switching power supply
- Plating power supply
- Free-Wheeling diodes
- Reverse battery protection
- Converters
- UPS System
- Welding

#### Maximum Ratings(limiting values, at 25 °C unless otherwise specified)

Characteristics	Symbol	Condition	Max.	Units
Peak Repetitive Reverse Voltage Working Peak Reverse Voltage DC Blocking Voltage	V <sub>RRM</sub> V <sub>RWM</sub> V <sub>R</sub>	-	30	V
Average Rectified Forward Current	I <sub>F(AV)</sub>	50% duty cycle @T <sub>C</sub> =95°C, rectangular wave form	220(Per Leg) 440(Per Device)	А
Peak One Cycle Non-Repetitive Surge Current (Per Leg)	I <sub>FSM</sub>	8.3 ms, half Sine pulse	3600	Α
Non-Repetitive Avalanche Energy(Peg Leg)	E <sub>AS</sub>	T <sub>J</sub> =25℃,I <sub>AS</sub> =44A,L=0.20mH	198	mJ
Repetitive Avalanche Current(Peg Leg)	I <sub>AR</sub>	Current decaying linearly to zero in 1 µsec Frequency limited by T <sub>J</sub> max.V <sub>A</sub> =1.5×V <sub>R</sub> typical	44	А

- China Germany Korea Singapore United States
  - http://www.smc-diodes.com sales@ smc-diodes.com •







## **Electrical Characteristics:**

Characteristics	Symbol	Condition	Тур.	Max.	Units
Forward Voltage Drop(Per Leg)*	V <sub>F1</sub>	@ 220A, Pulse, T <sub>J</sub> = 25 °C @ 440A, Pulse, T <sub>J</sub> = 25 °C	0.48 0.56	0.50 0.60	V
	V <sub>F2</sub>	@ 220A, Pulse, T <sub>J</sub> = 125 °C @ 440A, Pulse, T <sub>J</sub> = 125 °C	0.39 0.46	0.41 0.52	V
Reverse Current(Per Leg)*	I <sub>R1</sub>	$@V_R = \text{rated } V_{R_s} T_J = 25  ^{\circ}\text{C}$	0.7	20	mA
	I <sub>R2</sub>	$@V_R = \text{rated } V_{R_i} T_J = 125 ^{\circ}\text{C}$	150	1120	mA
Junction Capacitance(Per leg)	Ст	$@V_R = 5V, T_C = 25 °C$ $f_{SIG} = 1MHz$	11000	14800	pF
Voltage Rate of Change	dv/dt	-	-	10,000	V/μs
Insulation Voltage	V <sub>RMS</sub>	-	-	1000	V

<sup>\*</sup> Pulse width < 300 µs, duty cycle < 2%

## **Thermal-Mechanical Specifications:**

Characteristics	Symbol	Condition	Specification		Units
Junction Temperature	TJ	-	-55 to +150		°C
Storage Temperature	T <sub>stg</sub>	-	-55 to +150		°C
Typical Thermal Resistance Junction to Case(Per leg)	R <sub>θ</sub> JC	DC operation	0.	30	°C/W
Typical Thermal Resistance Junction to Case(Per package)	R <sub>θ</sub> JC	DC operation	0.15		°C/W
Typical Thermal Resistance, case to Heat Sink	$R_{\theta cs}$	Mounting surface, smooth and greased	0.05		°C/W
Mounting Torque	Тм	-	Mounting Torque Terminal Torque	3.84(min) 4.80(max) 2.35(min) 3.43(max)	Nm
Approximate Weight	wt	-	110		g
Case Style	PRM4 Isolated				

<sup>•</sup> China - Germany - Korea - Singapore - United States •

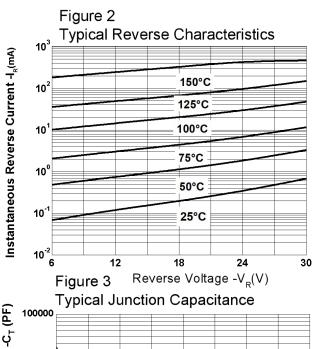
<sup>•</sup> http://www.smc-diodes.com - sales@ smc-diodes.com •

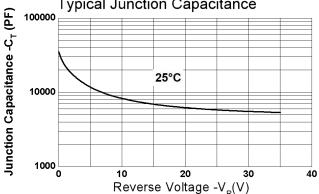




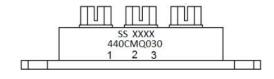


## **Ratings and Characteristics Curves**





### **Marking Diagram**



## **Ordering Information**

Device	Package	Shipping
440CMQ030	PRM4 Isolated (Pb-Free)	9 pcs/box

Where XXXX is YYWW

440CMQ030 = Part name SS = SS YY = Year WW = Week

Cautions: Molding resin

Epoxy resin UL:94V-0

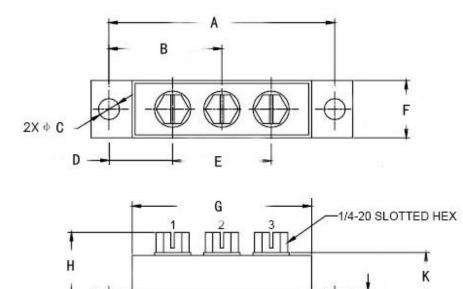
- China Germany Korea Singapore United States
  - http://www.smc-diodes.com sales@ smc-diodes.com •





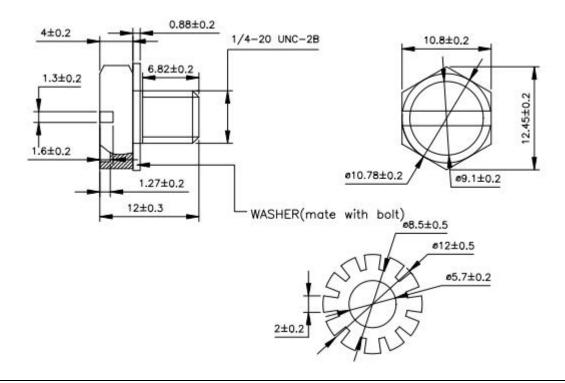


### **Mechanical Dimensions PRM4 Isolated(Millimeters/Inches)**



SYMBOL	Millimeters		Inches		
STIVIBUL	Min.	Max.	Min.	Max.	
А	78.74	81.28	3.100	3.200	
В	37.47	42.55	1.475	1.675	
С	6.89	7.69	0.271	0.303	
D	19.51	24.59	0.768	0.968	
E	33.02	38.10	1.300	1.500	
F	17.78	20.32	0.700	0.800	
G	60.96	64.77	2.400	2.550	
Н	17.56	23.55	0.691	0.927	
I	90.17	92.71	3.550	3.650	
J	3.02	3.68	0.119	0.145	
K	15.75	17.50	0.620	0.689	

#### 1/4-20 screws (Millimeters)



- China Germany Korea Singapore United States
  - http://www.smc-diodes.com sales@ smc-diodes.com •







#### DISCLAIMER:

- 1- The information given herein, including the specifications and dimensions, is subject to change without prior notice to improve product characteristics. Before ordering, purchasers are advised to contact the SMC Diode Solutions sales department for the latest version of the datasheet(s).
- 2- In cases where extremely high reliability is required (such as use in nuclear power control, aerospace and aviation, traffic equipment, medical equipment, and safety equipment), safety should be ensured by using semiconductor devices that feature assured safety or by means of users' fail-safe precautions or other arrangement.
- 3- In no event shall SMC Diode Solutions be liable for any damages that may result from an accident or any other cause during operation of the user's units according to the datasheet(s). SMC Diode Solution assumes no responsibility for any intellectual property claims or any other problems that may result from applications of information, products or circuits described in the datasheets.
- 4- In no event shall SMC Diode Solutions be liable for any failure in a semiconductor device or any secondary damage resulting from use at a value exceeding the absolute maximum rating.
- 5- No license is granted by the datasheet(s) under any patents or other rights of any third party or SMC Diode Solutions.
- 6- The datasheet(s) may not be reproduced or duplicated, in any form, in whole or part, without the expressed written permission of SMC Diode Solutions.
- 7- The products (technologies) described in the datasheet(s) are not to be provided to any party whose purpose in their application will hinder maintenance of international peace and safety nor are they to be applied to that purpose by their direct purchasers or any third party. When exporting these products (technologies), the necessary procedures are to be taken in accordance with related laws and regulations..